



2024 LATE MODEL DIVISION RULES

1. FRAMES, CHASSIS, and CAGES

- A. All cars will have minimum 104.5" and maximum 105.5" wheelbase, measured from center of lower ball joint to center of rear end, with a maximum tread width of 64.5".
 - Tread width to be measured with ACT tread width gauge.
 - Tubular frames on all models, main frame rail members shall have a minimum of:

10" perimeter tubing - .120 wall thickness - measured 2x3x2x3

12" perimeter tubing - .095 wall thickness - measured 3x3x3x3

16" perimeter tubing - .083 wall thickness - measured 4x4x4x4

NO NOTCHING or CUT OUTS ALLOWED for suspension travel

- Sections extending, such as front and rear clips, must be a minimum of 10 inches in perimeter and have a minimum of .083" wall thickness and extend 10 inches minimum beyond wheelbase.
- Rear clip must extend beyond fuel cell area.
- Chevrolet V-8 engines only and must be placed with center of number one spark plug or center of hex if angle fitted even with center of grease fittings on upper ball joints.
- "OPTIONAL" All GM Engines will be allowed a 2: engine setback. If setback option is used, a mandatory 10lb piece of lead will be placed on both front frame rails. (See diagram, same as Ford engine placement)
- Ford engine will be measured from front of right head to center of right front ball joint. (This will result in 1-7/8ths inch setback compared to Chevrolet.)
- Centerline of engine must remain within ½" (1/2 inch) measurement of centerline of tread width, measured from the inner pivot point of equal length front lower control arms on both sides of snout. A-frame suspensions will be measured from lower ball joints.
- ACT perimeter chassis, by definition, must maintain equal lower control arm measurements.
- Material to be used must be DOM or seamless, .090 minimum wall steel tubing.
- Maintain integrity of tubing and wall thickness throughout the construction of Frames, Chassis, and Cage.
- All cars required to have a 4-point or main structure of the roll cage and must be <u>symmetrical</u> in all directions, (See roll cage section Page 2 B #5).
- Minimum 1-1/2" diameter tubing inside driver's compartment.
- Four curved horizontal door bars on driver's side.
- Minimum height of door bars 22-1/2 inches from bottom of frame.
- Passenger side three curved door bars with minimum 66 inches between driver's side door bars and passenger side door bars, outside to outside, **or** an "X" bar with approved side body panel supports.
- A so-called "Petty Bar" must run from center of cage to upper right front halo.
 - > Main frame rails and clips may not be pierced or drilled or otherwise altered for purpose of reducing weight.
 - > All lead must be painted white, with car # painted in contrasting color.
 - > Bolts must pass through lead and must be secured with proper sized bolt and nut. No pinch bolts allowed.
- B. Specifications for Perimeter Chassis and Roll Cage
 - 1. NO OFFSET CHASSIS ALLOWED, UNLESS SPECIFIED IN RULES.

- 2. Center Section Frame Rails: Measured from inside to inside at MINIMUM 52 inches with ¼ inch tolerance.
- 3. Offset: Maximum offset allowed 1" from center line measured ½ inch from center line equally side to side with <u>a total</u> of 1-inch maximum offset. Center line determined by using the center section measurement (See Page 1- B #2).
- 4. Roll cage/Halo:

Roll cage structure will be made of 1 ¾ O.D. inch tubing with .090 minimum wall steel tubing.

- Additional components within center roll cage section must be minimum 1 ½ inch diameter tubing and minimum .065 wall steel tubing.
- Integrity of roll cage must be maintained.
- Height of roll cage total symmetry to be no less than 40".
- Total height of Halo to be no less than one inch lower than cage.
- Width of Halo measurement minimum 44 inches measured from outside to outside of tubing.
- Rear roll cage posts must be attached to frame rails in a direct diagonal straight line from fire wall (see diagram for further clarification)
 - The center of fuel cell must be within 1/2" of centerline measurement of center section.
- C. 18" gauge steel minimum, 18 inches high foot firewall. **Top of foot box must be 18" gauge steel.** 9-inch high driver's tunnel and 18 inches high behind seat.

A "Red Mead" bar or 1/8" minimum steel plate is mandatory under driver's seat (see diagram Page 15) A foot safety bar is mandatory. A support for headrest or seat back extending to support back of head is mandatory.

D. No cluster type digital dashes allowed. NO acquisition/computer data allowed of any kind.

INTERIOR DETAIL *(SEEKONK)

- A. A full width dash is required in all cars. Vertical surface of dash must project in a single plane across the car. Top horizontal plane of the dash should carry forward to the firewall and enclose entire area beneath windshield. Instruments must be neatly mounted to vertical plane of dash panel.
- B. Interior of car must be completely enclosed with respect to engine compartment, track surface, tires and rear fuel cell compartment. Interior panels must be minimum of .040-inch thickness of aluminum or steel.
- C. *Only one drivers' side exterior mirror approved. Cannot extend past windshield "A" pillar.
- D. *Polycarbonate type rub rails allowed outside car.
- E. A maximum 6" deck/shelf allowed on right side of interior to door top.

3. <u>ELIGIBLE BODIES - See diagrams</u>

A. Bodies

2.

- Bodies must be aftermarket made of plastic or aluminum with rubber front and rear bumpers, fiberglass hoods and window frames.
- ACT approved bodies only. <u>NO CARBON FIBER BODY PANELS</u>.
- Bodies must meet tech visual approval. No mixing and matching of manufacturer body panels.

ABC bodies are required. Fiberglass quarter panels will be allowed. "Rubber" quarter panels may
be used upon availability. All ABC bodies must meet manufacturer's "Referee" technical
inspection and be mounted as "OUT OF BOX". 1/2" tolerance of any measurement with
templates will be allowed. Front and rear bumper covers must be mounted center to
centerline of chassis.

B. THE GEN 6 LATE MODEL BODY AND AR BODIES EVOLUTION RE-SKIN KIT AND BODY ARE <u>ALLOWED</u> FOR ACT COMPETITION. MUST FIT TEMPLATES AT ALL TIMES.

All Ford engine cars must run an approved Ford Body. Any variations need tech approval and may carry penalties.

Plastic roof panels are optional. MAX Body width at widest point 79 ½ inches.

All <u>body panels</u> must be complete in length and width. Overall workmanship shall be a determining factor as to whether a car shall be approved for competition. Specified components' compliance to templates and overall level of workmanship and appearance will be considered by technical inspectors.

(See diagrams for body measurements).

- E. No bumper tubing or bracing allowed lower than front or rear bumper covers.
- F. ABC body measurements must be strictly adhered to templates will be used to measure from front windshield to rear spoiler, and from right quarter panel to left quarter panel, with $\frac{1}{2}$ " tolerance, when determined by officials.
- G. ABC noses are required to have a minimum measurement of 20" from bottom of valance to hood depression measured at center of nose.
- H. NO panning under car allowed! Complete discretion of tech officials.

 Any quote/unquoted pan/lead tray larger than 7" x 14" MUST have holes no smaller than 3" diameter and spaced 6" on center from each other.
- J. AR Revolution (Rev) bodies.
 All AR Rev bodies must use 4 1/2" height and 58" long rear spoiler, mounted in center of body.

NASCAR / Seekonk contingency sponsor decals are required on each car per the guidelines of the decal kit provided by NASCAR. The full package must be placed were shown in the kit. If there is a failure to comply with the decal package NASCAR and Seekonk can reduce point fund awards. These sponsors contribute to the point fund that is given out to the top ten in points. Feature win prize money can also be reduced if the decal kit is not displayed on cars. Contact the track for decal kits at the start of the season or if needed during the race season. Thank you for your participation.

4. SPOILERS

- ALL REAR SPOILERS MUST BE MADE OF LEXAN AND MUST REMAIN CLEAR, maximum
 width of 60 inches wide and 5 inches high. All heights reference to ABC body dimensions.
 No side enclosure, no lips or bends in upper portion of spoiler and must be flush to vertical
 surfaces of deck lid and must be mounted center of rear bumper cover.
- B. ABC spoiler heights will be according to instruction manual and will be subject to approved inspections. Measurement will be from top flat surface at the end of trunk lid to ground at 34-7/8". See spoiler section above for approved spoiler size, (60 inches wide and 5 inches high).
- C. All spoilers <u>MUST</u> have a minimum of <u>FOUR</u> external spoiler braces, two for each half. Braces MUST be Bolted on each end, NO pop rivets.

5. EXHAUST/HEADERS

A. Exhaust

- Absolutely no sensors in any part of exhaust system.
- Absolutely no additional holes, vents, etc., may be added to body components outside stock configuration.
- · Exhaust holes may be cut.
- Recommended that exhaust exit under car or may exit outside of car. If exhaust is under car it must point towards race track and maintain 4" ground clearance.
- · Exhaust must exit in duals.
- Two unaltered Magnaflow #11219 mufflers required.
- steel pipe must be used to extend beyond driver seat and may not be cut or modified and MUST be installed in correct flow direction **and used in its entirety.**
- Exhaust pipe exit maximum size 3-1/2 inches.
- · No scavenger systems.
- MAGNAFLOW Muffler Part #11219 MUST be used.
- B. Headers allowed. No 180-degree headers allowed. All 4 tubes from right and left banks of engine must enter single collector on each respective side of exhaust. No balance tubes or any crossover type exhaust systems allowed. Must be made of mild steel, no stainless.

6. WINDOWS

- A. A full stock dimension <u>windshield</u> is mandatory and must be constructed of 1/8th inch minimum thickness lexan. Three internal windshield braces spaced at least on 5-inch centers and roughly centered upon windshield constructed of minimum 1 inch wide by 1/8-inch-thick material are mandatory.
- B. Models with rear quarter windows may have stock openings covered with securely mounted solid, clear lexan. Rear side window may have approved air vents for driver. "A" pillar windows not to exceed 12" in any direction measured from front of door opening. No interior air deflectors allowed. A full dimension rear glass constructed of minimum 1/8th inch thick clear lexan is mandatory and must be held securely in place. Back window must be securely braced internally to prevent significant bowing or distortion at racing speed.

7. NUMBERS *(SEEKONK)

- A. A quality paint job is mandatory on all cars with **high contrast** numbers for legibility day or night. Bodies must always be kept neat and painted. No metallic numbers.
- B. A minimum 24-inch high, 3-inch stroke number is required on the door area on both sides of car. A minimum of 30-inch high, 3-inch stroke number is required on top of roof facing the passenger side of car. A block style number is REQUIRED on right (passenger side) front windshield. *Numbers must be SEEKONK registered and/or assigned. Number alterations may be required at any time to avoid duplication.

8. CHASSIS/BODY HEIGHTS

A. Minimum ground clearance of any component is "4 INCHES", with driver in car.

9. WEIGHTS *(SEEKONK)

A. *Weight: 2770 lbs.

- *All cars will be weighed post-race with drivers.
- Cars must have a maximum 57.0% of total weight on left side.
- All heights will be measured with driver in car, including after heats and features unless otherwise notified.
- *Cars must weigh approved weight after all qualifying heats and feature events.
- C. Ballast weight must be securely attached to main frame rail or major cross member structure. Ballast is not allowed to be mounted beyond centerline of wheelbase. No tungsten, lead shot, ball bearing type, or liquid type ballast permitted. No moving weight allowed. Additional brackets or weight holders beyond main frame rails must be approved by technical committee and may require modification or elimination upon inspection. Any questions can be addressed at practice sessions prior to season opening events.

ENGINES

RPM RACING ENGINES

LARRY'S AUTO MACHINE

NAT'S RACING ENGINES

802-524-7406 860-449-9112 508-336-4142

REDLINE PERFORMANCE ENGINES 207-418-1695

HULL MOTORSPORTS 802-479-4579

MAC ROD SHOP LLC **PRO-MOTEUR**

NOVA MOTORSPORTS

418-389-4572 450-759-5362

248-767-9560

ENGINE BUILDERS MUST USE ACT PROCEDURES AND SEALS.

- A. All cars are subject to SEEKONK/ACT inspection, procedures, weight penalties, restrictor plates, and any other modifications deemed necessary in the interest of competition.
- **B.** #GM 88958603 or **19318604 ACT sealed motor only.**
- c. ALL MOTORS MUST CARRY ACT SEALS.
- D. Roller rocker arms are approved. ONLY GM part number **19210724** OR GM set number **19210728** PR Scorpion part number 1035BL are approved. These are 1.5 ratio rocker arms.

E. FORD MOTOR:

- 1. ACT approved *M-6007-S347JR* Ford Motor only. **Must meet all specs as determined by ACT.**
- 2. Ford Motor must compensate for set back by having 20 lbs. of lead bolted directly behind upper control arm section of frame rail 10lb. each right side and left side. Must be bolted on top, clearly visible. Lead must be painted white with car number and readily available to be moved for weighing purposes. Lead may not be moved from assigned position without consent of ACT official. [See diagram]
- Ford motors must have 1.600" RESTRICTOR PLATE at all ACT events held on tracks of ½ mile or over. Plates will be supplied by ACT Tech on day of race, AND MUST BE RETURNED TO ACT DAY OF EVENT.
- Only Ford spec motors which are ACT approved will be allowed to compete at SEEKONK events.
- 5. Rear starters are allowed on Ford engines ONLY. FORD Quarter Master clutch #298308 with attaching ring gear #110010
- F. GM PERFORMANCE SEALED 602 MOTOR:
 - 1. A stock 80541-1 Holley 650 CFM carburetor only is allowed on this motor with MOROSO 1" spacer #64980.
 - 2, Any use of HEI distributor must run an external rev limiter. 6200 chip Mandatory.
 - THE 602 LMS MOTOR WILL NOT BE ALLOWED TO BE REBUILT OR REFRESHED.
- G. "OPTIONAL" All GM Engines will be allowed a "2" engine setback.
- H. GM 603 Motor: GM 603 will be allowed to run a Stock 80541-2 OR 80541-1 Holley 650

CFM Carburetor with a Moroso 1" spacer #64980.

11. *IGNITION

- A. *6300 RPM MAXIMUM chip allowed in Chevrolet engines, MAXIMUM 6200 chip allowed in Ford engines.
- B. JMS Ignition System is MANDATORY by January of 2025. (MSD will be allowed until

the end of 2024 season ONLY) JMS Part #6000 6701K 'JMS CD-1 Race Ignition'. No Altering, easy mounting to be

swapped out at inspector's discretion. JMS Wiring Harness Highly Suggested.

- MSD <u>distributor IS</u> allowed. Must contain light blue springs and blue advance stop.
 Spring and stop part number 8464, distributor numbers MSD 85551, <u>8570</u>, 85561 or GM part # 10093387 are only approved parts. No tampering or changing of advancement weights or springs allowed in HEI spec motor distributor.MSD 6420/6425 with 6200 RPM rev limited chip optional.
 - MSD must use external coil.
 - Ends must be original factory MSD or weather pack connectors installed by MSD.
 - It is the responsibility of the competitor to configure harnesses to allow the MSD inspection tool to connect. MSD must be located on the right side of dash panel as far from driver as possible, and out ofreach.
 - All wires must be wrapped in a loom material and must pass through firewall at first option. Rivets to hold bottom panel must be drilled out.
 - Only one MSD box allowed. Any altering of MSD box will result in disqualification and possible suspension.
 - Any HEI distributor must run an external rev limit.
 - The Ford M.6007.S347JR will be allowed to run the MSD8582 or 8579 distributor.

12. SPACERS

 Following carburetor spacers are allowed: Canton #85060

Moroso #64964 (aluminum)

HVH #SS4412-2AL is approved for CHEVROLET engine only.

Any teams using the "604" MUST use "RPM 1445" Restrictor/Spacer.

13. HEIGHTS

- Four (4) inch frame height measured at the lowest point including cross members.
- 47-inch roof height measured 10 inches back from windshield to ground or ABC body must meet Referee standard.
- 11-inch engine height measured from center of crank front to ground.
- Skid plate is mandatory if oil pan is below cross member.
- Fuel cells must be a minimum height of 8 inches from ground.

14. *CARBURETOR. FUEL and FUEL SYSTEMS

A. A stock 4412 Holley 500 CFM carburetor only is allowed for the GM 603 /604 motor and FORD motor. GM 603 may run either the stock 4412 Holley 500 CFM carburetor Ot the stock 80541-2 or 805421-1 Holley 650 CFM carburetor with a Moroso 1" spacer #64980. Absolutely no material may be added or removed from carb, except bolt-on choke mechanism only may be removed. Air filter housing and fresh air box only. Fuel must not mix with water or any additives.

B. **All "competitors** must run approved **SUNOCO** standard 110 fuel. Fuel must not mix with water or any additives and must be approved by track officials. IT IS THE RESPONSIBILITY OF ALL TEAMS TO HAVE **SUNOCO STANDARD 110 FUEL.**

ALL FUEL MAY BE TESTED FOR COMPLIANCE.

- C. Fuel cells mandatory and must be approved by technical inspector. Minimum 15-gallon <u>capacity</u> and maximum 22-gallon fuel cell only. It is mandatory that the fuel cell be enclosed in a 20 gauge welded steel box, with a bolt-on cover constructed of twenty gauge steel and must be protected in back and on sides by .095 1-3/4" O.D. tubing. Fuel cell will be no less than 14 inches from centerline of rear axles to front of fuel cell.
- D. Any fuel line passing through interior must be inside of steel tubing.

- E. Check valve vent is required on all fuel cells with hose exiting out of the tail through a spring damper overflow check valve. Securely fastened to the chassis, not to the tail. NO ZIP-TIES.
- F. No "QUICK FILL" fuel mounting allowed. Outside fuel fill optional with cam type fuel cap.
- G. Fuel pump must be mechanical no electric fuel pumps. No fuel pressure regulators allowed.A "Oberg SV-0828" or SRI performance #FPF.FSV fuel line safety check valve anti-siphon is MANDATORY mounted at the outlet of the fuel cell.

15. STEERING

- A. Any type of front steering allowed. Steering box or rack and pinion are allowed.
- B. Power steering pumps must be driven from the front of motor by belts. Steering columns must have minimum of two U-joints.

16. SUSPENSION

NO TITANIUM PARTS OF ANY KIND ARE ALLOWED.

A. Any spindle made of steel. Removable steering arms must be made of steel. Spindles must be same offset left to right.

Any stock or aftermarket upper and lower control arms allowed. Lower control arms must be same length left and right. Heim joints are allowed. Measurement will be from center of mounting point to center of ball joint **grease fitting.** Jacking bolts allowed. Must use only one shock per wheel. Must use only one spring per wheel. NO double springs allowed. No devices to limit or stop suspension travel allowed.

All springs must be made of steel—magnet must stick to spring. Coil-overs permitted. If running coil- over all parts must be same left to right and front to rear. Spring rubbers will be allowed, must be wired in place. Maximum of 1 spring rubber in any spring and must be approved in size and shape by ACT. Aluminum, steel, or additives are not allowed in spring rubbers and will not be allowed to overlap itself.

- B. Minimum spring height allowed will be 12". Nothing shorter will be allowed.
- C. Truck arm car's rear spring minimum height is 10". Nothing shorter will be allowed.
- D. NO SUSPENSION TRAVEL LIMITING DEVICES ALLOWED UNLESS SPECIFICALLY OUTLINED IN THE ACT RULEBOOK. (Examples include, but are not limited to: bump stops, coil binding, chains, or shock mounting locations).

Cars will be inspected on ³/₄" boards and will be pushed *down unit the nose is on the ground and held down* by crewmembers. ABSOLUTELY NO COILS will touch each other or any other travel limiting per the discretion of Tech Officials whether it is legal. Bumper must be mounted <u>SOLID</u>. No hinges or slides – must always comply with nose height rule.

The intent of this rule does just one thing...it eliminates "bumping" for cars that compete.

<u>VISUAL INSPECTION BY OFFICIALS TO MEET THE "NO BUMPING ALLOWED" RULE WILL</u> BE UP TO TECH INSPECTOR AND CONSIDERED FINAL.

- E. NO preloaders of any type allowed.
- F. NO Coil-over Eliminators of any kind allowed.

17. SHOCKS BRANDS ACT APPROVED ARE KONI / QA1

KONI SHOCKS

KONI Model #:

KON30-7436 KON30-9325 KON30-7499 KON30-9436 KON30-7325 KON30-7647

1. No KONI approved 9" shocks will be allowed on the front of cars. Approved KONI shocks are mandatory 7" on the front and 9" on the rear ONLY.

- 2. A 7" shock at approved race ride height will maintain a maximum compression of within 3.5 inches (there will be a reasonable variance not to exceed .5 inches at the sole discretion of the technical inspector).
- 3. A 9" shock at approved race ride height will maintain a maximum of 4.5 inches (there will be a reasonable variance not to exceed 1 inch which will be at the sole discretion of the technical inspector).
- Shock bump stops enclosed with KONI package will **NOT** be allowed on ACT approved KONI shocks.

QA1 SHOCKS

QA1 Model #:

6375-400	6394
	6394 -6
	6395 -3

6375-850

- 1. No QA1 approved 9" shocks will be allowed on the front of cars. Approved QA1 shocks are mandatory 7" on the front and 9" on the rear ONLY.
- 2. A 7" shock at approved race ride height will maintain a maximum compression of within 3.5 inches (there will be a reasonable variance not to exceed .5 inches at the sole discretion of the technical inspector).
- 3. A 9" shock at approved race ride height will maintain a maximum of 4.5 inches (there will be a reasonable variance not to exceed 1" which will be at the sole discretion of the technical inspector).
- ALL measurements for KONI / QA1 will be done with driver in driver's seat.
- ONLY KONL/ QA1 PART NUMBERS LISTED ARE APPROVED.
- NO CHANGING OR ALTERING KONI / QA1 SHOCK IN ANYWAY.
- KONI / QA1 SHOCKS MUST NOT BE PAINTED, AND MODEL NUMBERS MUST BE FULLY LEGIBLE.
- KONI / QA1 BRAND SHOCKS CAN BE MIXED AND MATCHED ON CAR.
- Shocks may be swapped at any time with SEEKONK inventory by Tech Inspectors.

18. **SWAY BAR**

- A. Aftermarket one solid bar side to side only. MUST be mounted on bottom side of front clip & work off the lower A-frames. NO rear sway bars allowed.
 - **B.** Sway bars must be mounted parallel with front cross member and will be measured from rear of engine with 1" tolerance. <u>Maximum sway</u> <u>bar diameter 1.75"</u>

19. BRAKES and HUBS

A. Any safety or racing type hubs allowed made of **steel**, **aluminum**, **or magnesium and of same offset right and left.** 5x5 or wide 5 bolt patterns allowed. Front brake rotors must be a minimum of 1 inch thick and made of steel. Rear brake rotors must be minimum ³/₄ inch and made of steel.

B. Brakes (all four) must be single piston calipers made of steel **and must be GM D154 type or D52 type replacement calipers only**, all four brakes must be in good working order.

Master cylinders and pedals of any type allowed. **No brake coolers allowed.** Brake ducting allowed with no blowers.

NO turn style piston calipers or spring-loaded piston calipers allowed – NO internal pressure adjustments allowed in calipers.

C. Brake duct allowed no blower. *Ultra cool brake fans will be allowed, steel or aluminum. Cars <u>MUST</u> maintain tread width.

20. REAR ENDS

A.

- 1. Rear ends must have floating type bearing and hub such as quick change or "non-quick" change, front load quick change, or steel housing-type 9" floater with <u>steel center section gear carriers only</u> allowed.
- No cambered rear ends or rear ends with yaw (dog tracking), or offset or shimmed snouts allowed.
- No crowned axles.
- 4. All rear ends must be driven with solid drive flange plates.
- NO TITANIUM PARTS ALLOWED.
- 6. All running gear drainage plugs must be safety wired.
- 7. No rear axle tube tow in or out allowed.
- 8. Minimum outside diameter of rear axle shafts allowed is 1.050 absolute.

B.

- Rear ends *must have spool ONLY*. At select events, a rear end gear rule will be in effect and posted in entry forms.
- No gold tracks or any type of ratchet or limited slip.
- Drive shafts must be made of steel and must be painted white.

C.

- Truck arm or three-point type rear mounting allowed.
- Rear trailing arms may use rubber bushings and heim joints.
- No spring rods.
- Only one rubber snubber in any of the three point trailing arms or third link, your choice which one.
- D. Solid tubular pannard bar only. One bar, two adjustable heim joints only.
- E. No aluminum truck arms, no fifth coils, no Watts linkage, no torque arms, no mechanical devices to transfer weight while car is in motion allowed.

21. COOLING SYSTEMS

- 1. Any radiator allowed overflow must blow on right lower quarter of windshield.
- 2. ACT-approved spec motors may run electric fans.
- 3. Stock cast water pump or aluminum pumps allowed. Oil coolers allowed.
- NO antifreeze will be allowed.

22. TRANSMISSIONS/CLUTCHES

- A. 1. Transmissions must be stock *GM* standard 3-speed. The early Muncie and later Saginaw three-speed stock transmission are the only GM transmissions approved for competition, with the following exceptions:
 - A) REM polishing allowed.
 - B) No rollarized gear on main shaft allowed.
 - C) No other altering of transmissions will be allowed without approval from ACT.
 - No automatics allowed.
 - 3. Steel type bell housing mandatory for conventional clutch use.
 - 4. No carbon fiber materials will be allowed in clutch assembly.
 - 5. Mandatory bell housing must remain 360⁰ and shall not be altered, except for inspection hole not to exceed 2" in diameter to be drilled in bottom of bell housing.
 - 6. Aluminum bell housing will be allowed with disc clutch and ACT crate motor.
 - 7. Shifter may be any type single or two rod.
- B. Disc clutch assembly that will be the ACT approved clutch:

Quarter Master Part #: 298103ZZ - 7.25 2 disc-V-drive / Tilton Part #: 56-4206 (2- Disc Clutch 10 spline LMC w/Neutral Button)

Quarter Master Part #: 298308 / Tilton Part #: 56-4506 (2-Disc Clutch 10 spline with Ford Button)

GM flex plate: 14088765 ONLY

23. STARTERS

A. Reverse mount starters allowed only on Ford engines. Starters must remain in stock location.

24. *TIRES and WHEELS

- A. SEEKONK tire rule will be in effect for 2023 season. Tire brand TBA.
- B. Specified tire mandatory on all four wheels. Tires are available at track. Tires must be on an 8" rim mandatory. Front wheels must maintain same offset left and right 64.5" tread width. Rear wheels must maintain same offset left and right 64.5" tread width. Must be aftermarket racing type wheels made of steel. Wheel spacers may be used and must be one-piece wheel spacer MANDATORY on wide 5 hubs. Maximum ½" thick spacer per wheel. Lightening of wheels of any kind not allowed must be stock out of box.

ALL MEASUREMENTS ARE OFFICIAL WITH SEEKONK/ACT GUAGES.

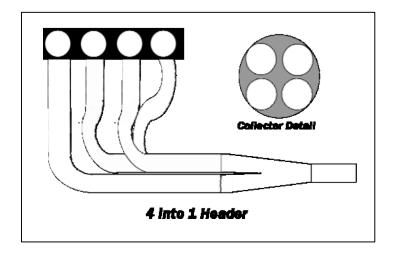
OFFICIAL MEASUREMENT IS 72 1/2" - MEASURED FROM OUTSIDE TO OUTSIDE OF RIMS, WITH DRIVER IN CAR.

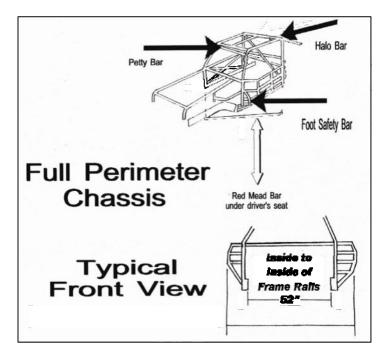
- C. Chemical treating of tires **WILL NOT BE** allowed. No shaving of any tires allowed.
- D. Tire clean up with scraper blades allowed. No steel brushing or any form of liquid allowed to clean tires.
- **E.** Questionable tires, or tires not meeting above criteria as determined by officials, may be confiscated by officials and could result in disqualification, and/or other penalties.
- **F.** Bleeders are permitted.

25. Safety Requirements

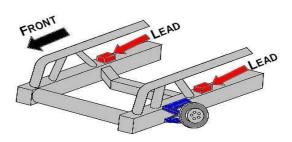
- A. Fire retardant driver's suit highly recommended. Fire retardant gloves MANDATORY.
- B. All cars must have safety cutoff switch on driver's right-side crossbar. Must be within reach of driver and accessible to safety crews from both left and right side.
- C. Aluminum racing seat mandatory **or carbon fiber seat allowed with SFI safety rating of 45.1**. Driver's seat must appear as close to stock position as possible and must be securely fastened (bolted, not tack welded), to rollcage and frame members and not to floorboards.
 - Quick release aviation-type minimum 3" safety belts required. Shoulder harness required to be
 fastened to rollcage, not in gussets. Cam-lock type allowed. Shoulder harnesses
 must be NO less than 2" wide "IF" passing over head and neck restraint system.
- **D.** An approved driver's window screen mandatory. Requires seat belt type latch. Must be attached at top and bottom front by single seat belt locking device and 3/8" steel rod top and bottom, **or spring lock type allowed.**
- E. Rollbars must be padded in driver's area. Center of steering wheel must be padded.
- F. On board fire system highly recommended.
- G. Two drive shaft loops to fully enclose drive shafts mandatory, no less than 1" wide and 1/8" thick must be placed around drive shaft front and rear attached to the floor or cross member.
- H. The following are suggested to aid in your safety: goggles, fire retardant socks and undergarments, DOT or SNELL 2015 approved automobile racing helmets.


The rules and/or regulations set forth herein are designed to provide for the orderly conduct of racing events and to establish minimum acceptable requirements for such events. These rules shall govern the condition of all events, and by participating in these events all participants are deemed to have obtained, read, and understood a copy of the current rules, and complied with these rules. NO EXPRESS OR IMPLIED WARRANTY OF SAFETY SHALL RESULT FROM PUBLICATION OF OR COMPLIANCE WITH THESE RULES AND/OR REGULATIONS. They are intended as a guide for the conduct of the sport and are in no way a guarantee against injury or death to a participant, spectator, or official.





ALL ACT FORD COMPETITORS WILL BE REQUIRED TO BOLT 20 lbs. OF LEAD DIRECTLY BEHIND UPPER CONTROL ARM SECTION OF FRAME RAIL — 10 lb. EACH RIGHT SIDE AND LEFT SIDE — SO AS TO BE CLEARLY VISIBLE, PER DIAGRAM BELOW. LEAD MUST BE PAINTED WHITE AND READILY AVAILABLE TO BE MOVED FOR WEIGHING PURPOSES. THIS LEAD MAY NOT BE MOVED FROM THE ASSIGNED LOCATION AS FAR FORWARD TOWARD FRONT OF FRAME RAIL AS POSSIBLE.



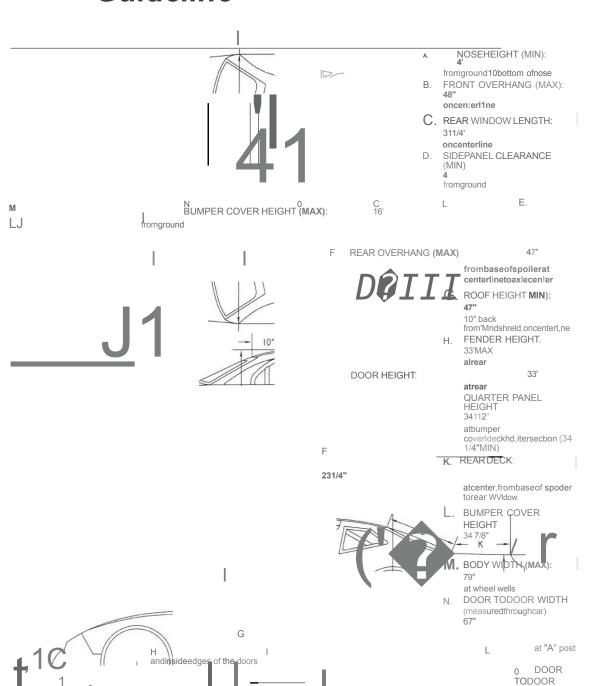


Z0Z0 Super Late Model Revolution Serie, Body Dimension Guideline



WIDTH(measu red through

13



at "B"post HEIGHT, REAR and, isrdeedges of the doors

P ROOF 45112"

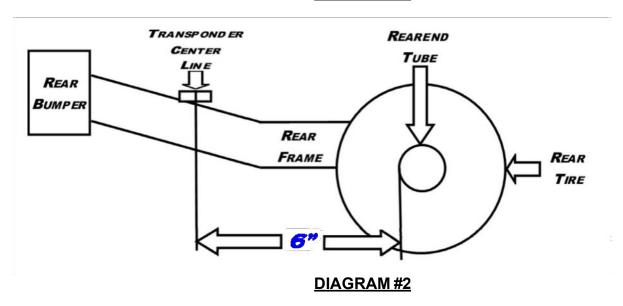
at centerline

ZJOB Industrial Drive P.O. Box S40 Greenbrier, TN 11011 I-888-Z4S-I468

Late Model Transponder Mounting Locations

The transponder must be mounted in compliance with the diagrams provided below. It must be mounted on a bracket inside frame rails. The center of the transponder must be **six (6) inches** back from the rear edge of the rear end tube (see diagram #1). Also, the bottom most part of the transponder should not be below the bottom most part of frame. Transponder must be mounted in a direct horizontal plane (see diagram #2) to the ground with label side down and lights point towards the front or rear of the car. The clearance from the racetrack to the bottom of the transponder should be as close to a maximum of twelve (12) inches as possible.

DIAGRAM #1



VIEW OF TRANSPONDER AS SEEN FROM TRACK SURFACE

